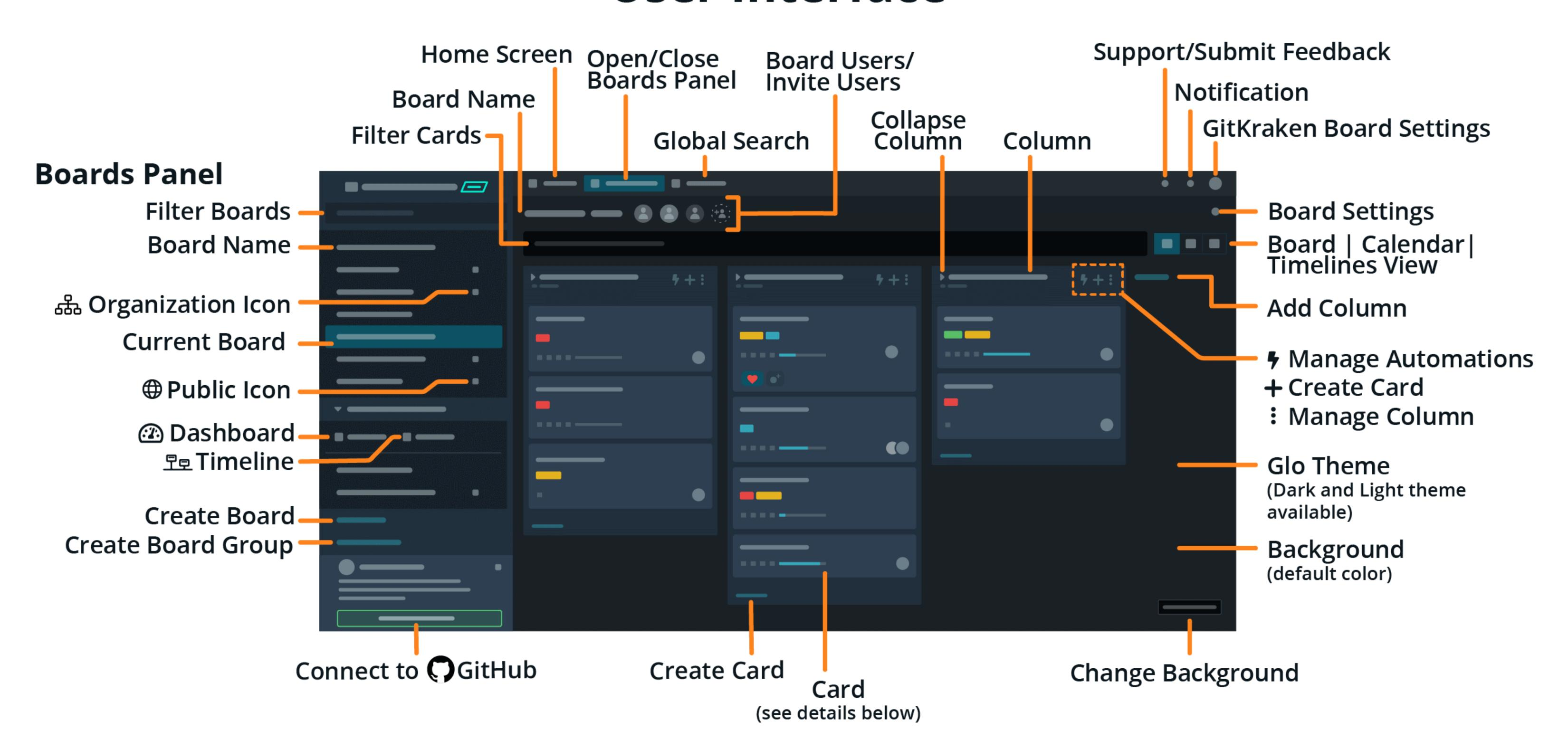
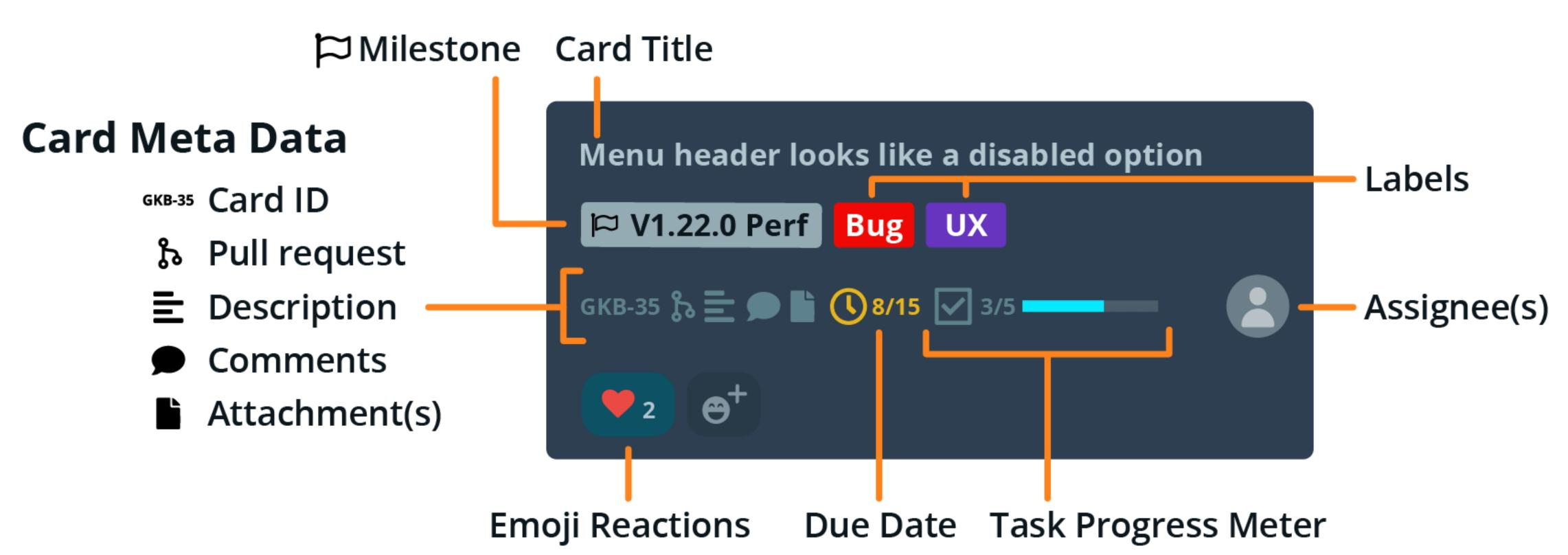
GitKrakøn Boards Cheat Sheet

User Interface



Card Interface



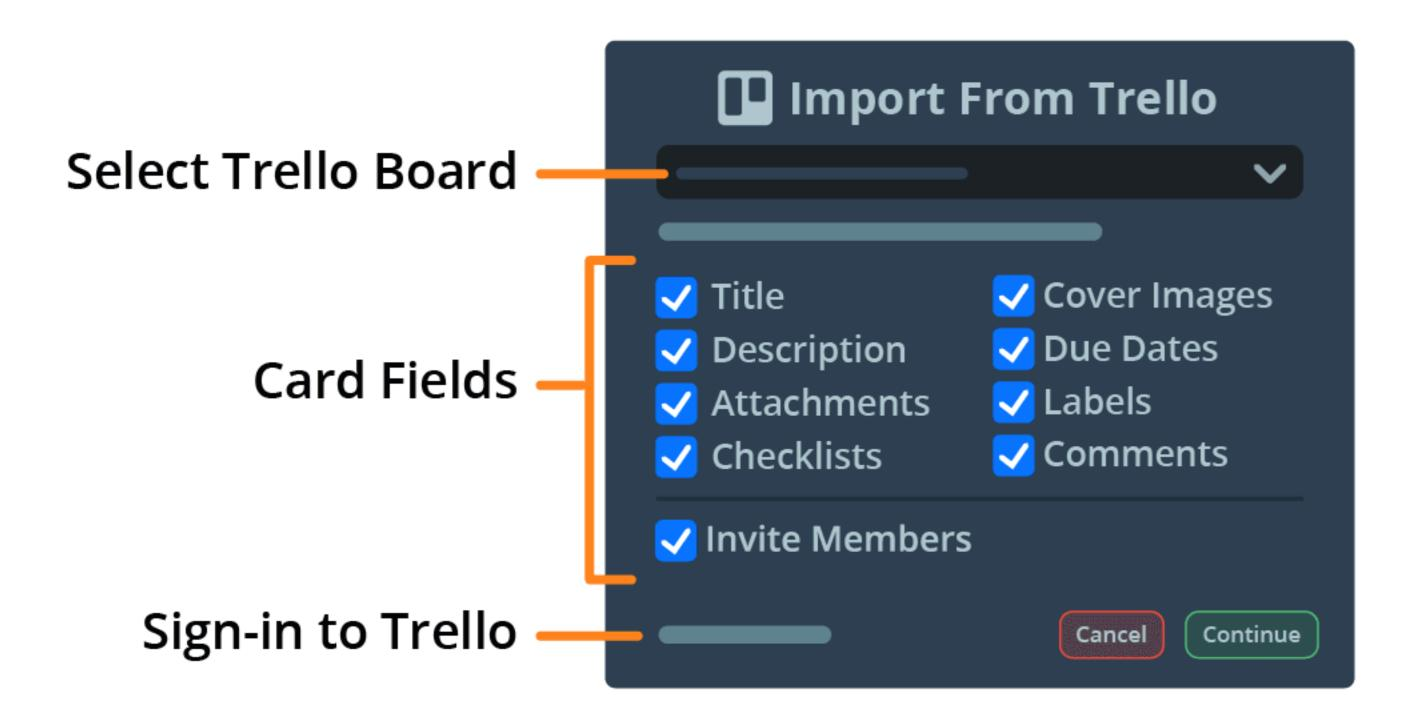
Boards View	
Focus the card search field /	Select card to the left
Search boards	Select card to the right → or L
Open board panel	Open card in new tab T (Browser client only)
Open card details when adding a card 第 Ctrl Return Enter	Copy a cards link ;
Close card details Esc	Select first card if none currently selected (Any select card key)
Select Card above ↑ or K	Create a new card in first available column C
Select card below	Toggle board view
Calendar View	
Show monthly xalendar	Show previous month/week
Show weekly calendar	Show next month/week

GitKraken Boards Home Screen

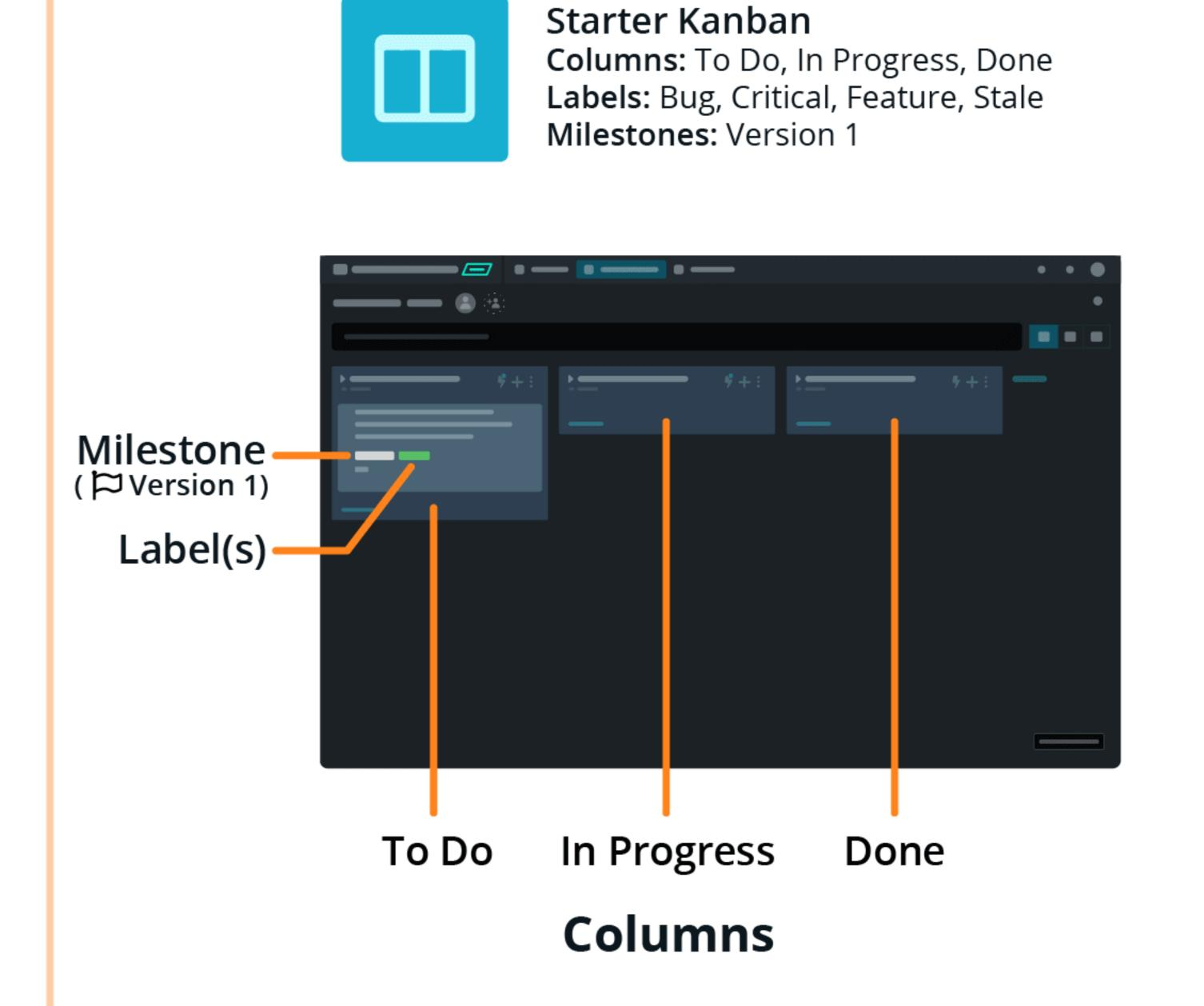


Trello Importer

The Home Screen in GitKraken Boards includes a Trello import tool. Simply click the [Import] button next to the Trello logo to begin the OAuth connection. Once the connection is established, you can select which Trello board you want to import, and which card fields you want copied over.



Starter Kanban Template



GitKraken Boards + GitHub

Optimize Your Workflow with GitHub Automations Automate workflow steps on your Kanban board using GitHub Automations. Include a link to a GitKraken Boards card in a pull request description or commit message in GitHub to trigger actions on your board, like moving a card to a column, creating a card, adding a label, etc.

GitHub Pull Requests

After a card in GitKraken Boards has been linked to a pull request in GitHub, you can check the status (open/closed/merged), build status (state/description/context), and auto-advance cards based on PR status changes, all without leaving GitKraken.

2-Way GitHub Sync

GitKraken Boards syncs in real-time with GitHub Issues and GitHub Milestones so changes made in either system are immediately reflected in the other.

Eliminate Repetitive Workflow Steps

Optimize your workflow by automating frequent steps, like progressing a task card from one column to the next, with Column Automations. Automations can take place when a card moves into or leaves a column, is created within a column, or has been in a column for X number of days.

Select the $\frac{1}{7}$ icon at the top of a column to access your board's automation settings.

Manage Tasks Directly from Slack

Post a card link in Slack to generate a preview, from which you can edit card assignees, labels, and columns. Receive notifications when someone mentions you in GitKraken Boards. Create new cards directly from a Slack message.

Visualize Tasks in Multiple Views

Choose to view your tasks in a variety of views: Kanban board to see tasks by workflow step; calendar view to see tasks by due date, or timeline view to see your tasks spread out over an extended period of time. See aggregate productivity metrics across boards in dashboard view.

Visualize Tasks in Multiple Views

Choose to view your tasks in a variety of views: Kanban board to see tasks by workflow step; calendar view to see tasks by due date, or timeline view to see your tasks spread out over an extended period of time. See aggregate productivity metrics across boards in dashboard view.

Convenient Access, Even When You're On-the-Go

GitKraken Boards can be conveniently accessed from the GitKraken Git GUI, any web browser, a smartphone or tablet via the mobile app, and can be used inside VS Code and Atom text editors.







GitKraken Git Gui







Browser

Share and Collaborate with Public Boards

Set your boards to public in Board Settings > General to make your board publicly viewable. You may also choose whether you want to give others the ability to make a copy of your board.

Extend Productivity with the GitKraken Boards

Enhance your GitKraken Boards experience with our marketplace, featuring tools for time tracking, adding screenshots from the web, gamification, Alexa skills, and more.

Easily Manage Organizations and Teams

With a GitKraken Boards Pro license, you can restrict access to only those within your organization and manage all users accounts. Group users into teams so you can quickly add and remove team members or assign entire teams to a task, making onboarding and departures less cumbersome.









